WTAMU COLLEGE OF EDUCATION AND SOCIAL SCIENCES DEGREE WITH CERTIFICATION

2018-2019

NAME	ID#	DATE
DEGREE <u>BS</u> MA	JOR Interdisciplinary Studies	Science (Grades 4-8)

TExES TESTS 160 & 116

NOTE: CHECK CURRENT REQUIREMENTS FOR ADMISSION/RETENTION IN TEACHER EDUCATION PROGRAM.

A. GENERAL EDUCATION (42 hours)	HRS	GRADE	C. TEACHING FIELD (24 hours)	HRS	GRADE
ENGL 1301 (10)	3		(Must make a "C" or better and a 2.75 gpa combined with sections C & D)		
COMM 1315 or 1318 or 1321 (10)	3		EDRD 3301 Teaching Reading	3	
MATH 1314,1316,1324,1325,1332, 1342 ,1350, 2412, or 2413 (20)	3		EDRD 3302 Reading Skills	3	
ANSC 1319, BIOL 1406 or 1408; 1407 or 1409; 1411, 1413;	3		EDRD 3304 Structured Literacy	3	
CHEM 1405 or 1411, 1412; ENVR 1407;GEOL 1401 or 1403; 1402, 1404; PHYS 1401, 1402, 1411, 1412, 2425, 2426; PSES 1301,1307 (30)	3		EDRD 4302 Evaluation of Reading Performance	3	
ANTH 2351, ENGL 2321, 2326, 2331, 2341, 2343; HIST 2311, 2323, 2372; PHIL 1301, 2374; SPAN 2311, 2312, 2313, 2315, 2371 (40)	3		MATH 1350 Math for Teachers I	3	
ARTS 1303,1304; DANC 2303, MUSI 1306, 1307,1310; or THRE 1310 (50)	3		MATH 1351 Math for Teachers II	3	
HIST 1301, 1302, 2301, 2381 (60)	3		NSCI 2371 Integrated Science: Earth Science		
HIST 1301, 1302, 2301, 2381 (60)	3		NSCI 2372 Integrated Science: Biology	3	
POSC 2305 (70)	3				
POSC 2306 (70)	3		D. SCIENCE (27 hours)		
AGBE 2317,COMM 2377,CRIJ 1301,ECON 2301, 2302; PSYC 2301, SOCI 1301 (80)	3		(Must make a "C" or better and a 2.75 gpa combined with sections C & D)		
AGRI 2300, BIOL lab hrs (from Code 30), BUSI 1304, CHEM lab hrs (from Code 30), CIDM 1105, CIDM 1301 or CIDM 1315; CS 1301, ENGL 1101 , 1302, 2311; ENVR	3		PHYS 4321 Principles of Physical Science	3	
lab hour (from Code 30), GEOL lab hrs (from Code 30), IDS 1071 (1-3 hours), PHIL 2303, PHYS labs hrs (from Code 30), Extra Math hrs (from Code 20) (90)			12 hours from: BIOL 1411, 1413;	4	
			CHEM 1411, 1412;	4	
			GEOL 1402; PHYS 1401, 1402	4	
B. PROFESSIONAL DEVELOPMENT (21 hours)			9 hours from: BIOL 3301, 3385; GESC 3303,	3	
(Must make a "C" or better and a 2.75 gpa combined	with s	ection E)	3308, 3310, 3313;		
♦EDPD 3340 Educational Foundations	3		PHYS 1411	3	
EDPD 4340 Classroom Management	3		3 hrs of Math or *Science adv elective (3000-4000 level)	3	
EDEL 4371 Math Methods	3				
EDEL 4381 Science Methods	3		E. OTHER DEGREE REQUIREMENTS (9 hours)		
EDPD 4388 ESL Teaching Methods	3		(Must make a "C" or better and a 2.75 gpa combined with section B)		section B)
EDEL 4340 Student Teaching	3		EPSY 3341 Educational Psychology	3	
EDEL 4341 Student Teaching	3		♦EPSY 3350 Children with Special Needs	3	
			▲▲PSYC 2308 or PSYC 2314	3	
			*BIOL, CHEM, PHYS, GEOL, GESC		
			DEGREE HOURS TOTAL: 123 (51-54 advanced)		

COURSES NOT COUNTED TOWARDS DEGREE:

The university reserves the right to change admission, curriculum and/or degree requirements, and certification requirements to comply with state and federal policy/laws/regulations. The student assumes full responsibility for meeting all university requirements and for keeping current with changes that may affect graduation and/or certification.

Students transferring to WTAMU from a community college may receive credit for one set of courses, either &{EDUC} or ****** {TECA} (not both).

TEXES TEST	
PPR:	
CONTENT:	

	Hrs (a)	Hrs (c)	Hrs (e)	Gr Pts	GPA
TRANSFER					
WTAMU					
TOTAL					

Hrs Needed Hrs Completed Total Hrs

Grade Point Deficiencies

Transfer & WT GPA combined must be a 2.75

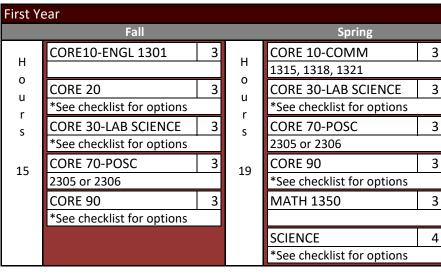


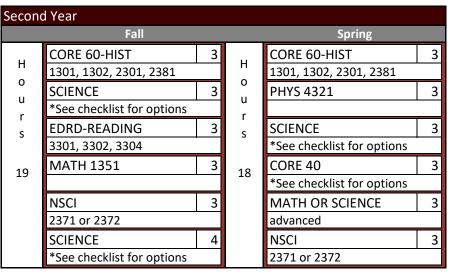
OM 415

651-2668

Degree Plan Total Hours: 123

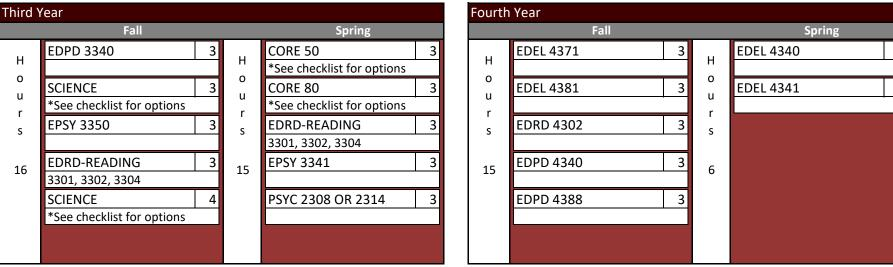
Major Code: 491





3

3



DISCLAIMER: This curriculum guide should be used in conjunction with the corresponding degree checklist for general planning purposes only. The degree checklist (later a student's official degree plan) should be referred to as the comprehensive list of all courses required for the degree. An official degree plan is required after completing 45 hours. Students should always seek the advice of their academic adviser before scheduling classes.